

## Hand-held pressure indicator Model CPH6200-S1 (1-channel version) Model CPH6200-S2 (2-channel version)

WIKA data sheet CT 11.01



### Applications

- Calibration service companies and service industry
- Measurement and control laboratories
- Quality assurance

### **Special features**

- Digital indicator with interchangeable pressure sensors (plug-and-play)
- Measuring ranges from 0 ... 25 mbar to 0 ... 1,000 bar
- Type of pressure: positive and negative overpressure, absolute pressure and differential pressure
- Accuracy: 0.2 %, optional 0.1 % (incl. calibration certificate)
- Software and complete service cases (incl. pumps) available



Model CPH6200-S1 hand-held pressure indicator with optional model CPT6200 reference pressure sensor

### Description

#### **Extensive application possibilities**

Stainless steel pressure sensors with measuring ranges up to 1,000 bar are available for the model CPH6200 hand-held pressure indicator. Therefore, it is particularly suitable as a test instrument for applications such as process technology, machine building, etc. The digital indicator automatically detects the measuring range of the connected pressure sensor and guarantees a highly accurate pressure measurement.

#### Functionality

The CPH6200 can be used for measuring both gauge and absolute pressure. Differential pressure measurement is possible with the 2-channel version CPH6200-S2, and two connected model CPT6200 reference pressure sensors. Selectable pressure units here are bar, mbar, psi, Pa, kPa, MPa, mmHg or inHg.

An integrated data logger and various other functions such as Min, Max, Hold, Tare, zero point adjustment, alarm, power-off, peak value detection (1,000 measurements/s), average value filter, etc. ensure that the CPH6200 can be used for many different applications.

WIKA data sheet CT 11.01 · 03/2014

Data sheets showing similar products and accessories: Ex-Hand-Held pressure indicator; model CPH62l0; see data sheet CT 11.02 Hand-held pressure indicator; model CPH6300; see data sheet CT 12.01 Test pumps, hydraulic; CPP-Series; see data sheet CT 91.05 Hand test pump, pneumatic; model CPP30; see data sheet CT 91.06 Calibration software; WIKA-CAL; see data sheet CT 95.10

#### Software

In addition to the GSoft data-logger evaluation software for the tabular and graphical representation of the logged data, WIKA-CAL calibration software for calibration tasks is also available. WIKA-CAL also offers, over and above PC-supported calibration, the management of the calibration and instrument data in an SQL database. For data transfer, an RS-232 and a USB interface are available.

#### Complete test and service cases

For maintenance and service applications, various service case systems are available. These include service cases with or without pressure generation, rechargeable battery, battery charger, connection adapter, etc.

#### **Certified accuracy**

For each reference pressure sensor, the accuracy for the complete measuring chain is certified by a factory calibration certificate which accompanies the instrument. On request, we can provide a DKD/DAkkS calibration certificate for this instrument.

Page 1 of 9



### Specifications

### Model CPH6200 hand-held pressure indicator (complete measuring chain)

Measuring inputs		for CPH620 s for CPH62							
Measuring range	mbar	0 25	0 40	0 60	0 100	0 160	0 250	0 400	0 600
Overpressure limit	mbar	500	500	500	1,000	1,500	2,000	2,000	4,000
Burst pressure	mbar	1,000	1,000	1,000	2,000	2,000	2,400	2,400	4,800
Resolution	depend	dent on pres	sure range (	max. 4 1/2-d	igit)				
Measuring range	bar	0 1.0	0 1.6	0 2.5	0 4.0	0 6.0	0 10	0 16	0 25
Overpressure limit	bar	5	10	10	17	35	35	80	50
Burst pressure	bar	6	12	12	20.5	42	42	96	250
Resolution	dependent on pressure range (max. 4 1/2-digit)								
Measuring range	bar	0 40	0 60	0 100	0 160	0 250	0 400	0 600	0 1,000
Overpressure limit	bar	80	120	200	320	500	800	1,200	1,500
Burst pressure	bar	400	550	800	1,000	1,200	1,700	2,400	3,000
Resolution	dependent on pressure range (max. 4 1/2-digit)								
Types of pressure	Relative pressure, {absolute pressure from 0 25 bar abs. and vacuum measuring ranges from -1 +24 bar}, differential pressure only with CPH6200-S2 and two connected model CPT6200 reference pressure sensors								
Accuracy of the measuring chain	0.2 %	S (resolutio	n 4-digit); {o	ptional: 0.1 9	% FS (resolu	tion: 4 1/2-d	igit)}		
Sensor compatibility	Compa	atible with me	odel CPT620	00 reference	pressure se	nsors			

 $\{\} \quad \mbox{Items in curved brackets are optional extras for an additional price.}$ 

### Digital indicator model CPH6200

Indication	
Display	Large 4 1/2-digit LCD display for indication of 2 pressure values and additional information
Indication range	-19999 19999 digits, depending on sensor used
Pressure units	mbar, bar, Pa, kPa, MPa, mmHg, inHg and psi (depending on the measuring range, freely selectable)
Functions	
Measuring rate	4/s ("slow"); 1,000/s ("fast"); > 1,000/s unfiltered (peak value detection), selectable
Memory	Min/Max, integrated data logger
Functions via key press	Min/Max memory, Hold, Tare, zero point adjustment, logger (start/stop)
Menu functions	Min/Max alarm (acoustic/visual), sea level (barometric air pressure), power-off function, measuring rate, average value filter
Average value filter	1 120 seconds, adjustable
Data logger	Individual value logger: up to 99 recordings incl. time via key press Cyclic logger: automatic recording of up to 10,000 values incl. time Cycle time: selectable from 1 3,600 seconds
Real-time clock	integrated clock with date
Voltage supply	
Power supply	9 V battery, alternatively: 9 V rechargeable battery or mains supply
Battery life	> 300 hours of operation (1 sensor with a measuring rate of 4/s)
Permissible ambient conditions	
Operating temperature	0 50 °C
Storage temperature	-20 +70 °C
Relative humidity	0 95 % r. h. (non-condensing)
Communication	
Interface	RS-232 or USB via interface cable
Analogue output	DC 0 1 V; configurable (selectable via menu alternative to serial interface)

### **Digital indicator model CPH6200**

Case	
Material	Impact-resistant ABS plastic, membrane keypad, transparent screen
Dimensions	see technical drawing
Weight	approx. 160 g (incl. battery)

Reference pressure sensor model CPT6200				
Pressure connection <sup>1)</sup>	G ½ B; {flush (G 1 for 0.1 up to 1.6 bar) or various connection adapters on request}			
Material				
Wetted parts	Stainless steel or Elgiloy <sup>®</sup> , (> 25 bar additionally with NBR seal) <sup>2)</sup> Flush diaphragm version: stainless steel {Hastelloy C4}; O-ring: NBR {FKM/FPM or EPDM}			
Internal transmission fluid	Synthetic oil (only for measuring ranges up to 16 bar or flush diaphragm) {Halocarbon oil for oxygen applications}; {Listed by FDA for food industry}			
Sensor specifications				
Accuracy per year	$\leq$ 0.2 % of span at reference conditions			
Compensated range	0 80 °C			
Permissible ambient conditions				
Medium temperature 1)	-30 +100 °C <sup>3)</sup>			
Operating temperature	-20 +80 °C			
Storage temperature	-40 +100 °C <sup>3)</sup>			
Relative humidity	0 95 % r. h. (non-condensing)			
Case				
Material	Stainless steel			
Connection to the CPH6200	via 1 m connection cable (plug-and-play); optional: up to 5 m			
Ingress protection	IP 67			
Dimensions	see technical drawing			
Weight	approx. 220 g			

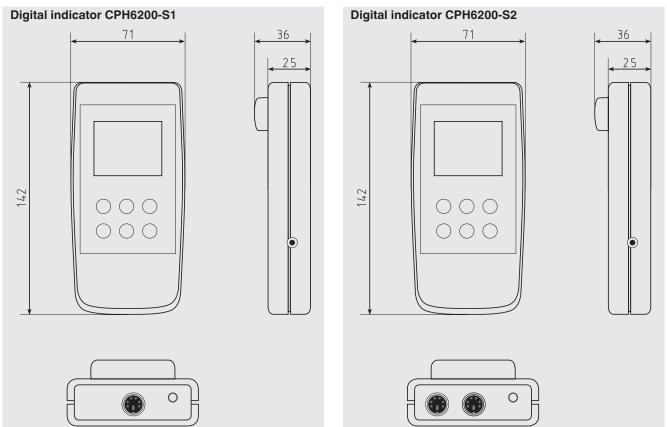
{} Items in curved brackets are optional extras for an additional price.
1) As an oxygen version, a flush diaphragm model is not available. In an oxygen version, the model CPT6200 is only available in gauge pressure ranges ≥ 0.25 bar, with media temperatures between -10 ... +50 °C and using stainless steel or Elgiloy<sup>®</sup> wetted parts.
2) For pressure measuring ranges 0 ... 25 mbar, 0 ... 40 mbar and 0 ... 60 mbar all wetted parts are made of stainless steel, silicon, aluminium, gold, silicone.
3) For pressure measuring ranges 0 ... 25 mbar, 0 ... 40 mbar and 0 ... 60 mbar the medium temperature and storage temperature are limited to +80 °C.

### CE conformity, approvals, certificates

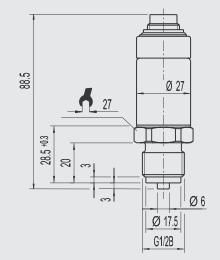
CE conformity, CPH6200	
EMC directive	2004/108/EC, EN 61326 emission (group 1, class B) and interference immunity (portable equipment)
CE conformity, CPT6200	
Pressure equipment directive	97/23/EC
EMC directive	2004/108/EC, EN 61326 emission (group 1, class B) and interference immunity (portable equipment)
Approvals	
GOST-R	Import certificate, Russia
GOST	Metrology/measurement technology, Russia
Certificates	
Calibration	Standard: 3.1 calibration certificate per DIN EN 10204 Option: DKD/DAkkS calibration certificate

Approvals and certificates, see website

### **Dimensions in mm**

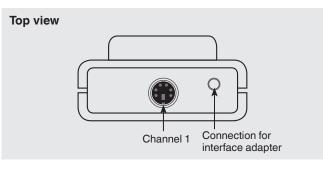


#### Reference pressure sensor CPT6200

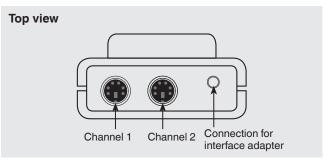


### **Electrical connections**

### Model CPH6200-S1

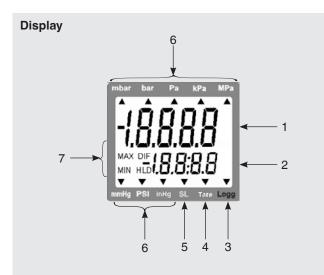


### Model CPH6200-S2

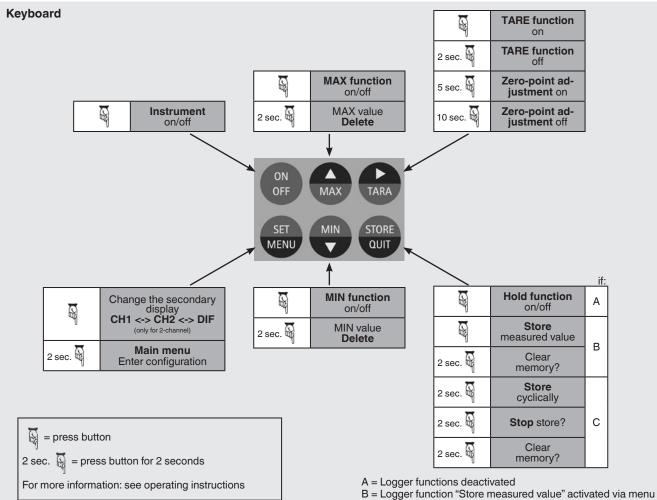


### Operating functions of the models CPH6200-S1 and CPH6200-S2

#### 1- and 2-channel version with external pressure sensors



- 1 Main display: current measured value for sensor 1
- 2 **Secondary display:** current measured value for sensor 2 or differential value between sensor 1 and sensor 2
- 3 Logg arrow: logger is ready Arrow blinking: automatic recording (Logg CYCL) active
- 4 **Tare arrow:** Tare function was activated
- 5 SL arrow: height correction (sea level) was activated
- 6 Display arrows for measured value units
- 7 Indication elements for Min/Max measured value illustration



C = Logger function "Store cyclically" activated via menu

### Complete test and service cases



**Basic version** 



**Equipment freely selectable** 



Basic version incl. pneumatic pressure generation

Basic version incl. hydraulic pressure generation

# Calibration case with model CPH6200 hand-held pressure indicator for pressure, consisting of:

- Plastic service case with foam insert
- Hand-held pressure indicator model CPH6200
- 9 V battery
- Sealing set
- Sensor cable
- Spaces for several CPT6200 reference pressure sensors

Available measuring ranges see specifications

## Calibration case for pressure and/or temperature (equipment freely selectable), consisting of:

 Transport case with foam insert and space for max.
 2 hand-held pressure indicators/thermometers, several CPT6200 reference pressure sensors, 2 temperature probes, 1 power supply unit, charger and rechargeable battery or battery

For further specifications see data sheet CT 51.01

Calibration case with model CPH6200 hand-held pressure indicator and model CPP30 hand test pump for pressures of -0.95 ... +35 bar, consisting of:

- Plastic service case with foam insert
- Hand-held pressure indicator model CPH6200
- Pneumatic hand test pump Model CPP30; -0.95 ... +35 bar
- Sealing set
- Sensor cable
- Rechargeable battery and charger
- Spaces for several CPT6200 reference pressure sensors

Available measuring ranges see specifications

Calibration case with model CPH6200 hand-held pressure indicator and model CPP1000-L hand spindle pump for pressures of 0 ... 1,000 bar, consisting of:

- Transport case with foam insert
- Hand-held pressure indicator model CPH6200
- Hydraulic hand spindle pump model CPP1000-L; 0 ... 1,000 bar
- Sealing set
- Sensor cable
- Rechargeable battery and charger
- Spaces for several CPT6200 reference pressure sensors

Available measuring ranges see specifications

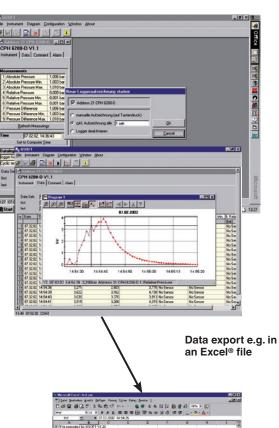
### GSoft data-logger evaluation software

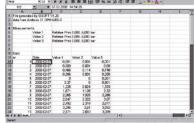
The GSoft data-logger evaluation software is used to display the logger data from the model CPH6200 hand-held pressure indicator on a PC in tabular form and as chart.

- Easy operation with self-explanatory toolbars
- Data from the pressure and temperature hand-helds (CTH6200) can be displayed in a single chart (two separate y-axes)
- Chart offers a zoom function
- Operation of the logger function via PC (remote control)
- Data can be exported (Excel<sup>®</sup>, etc.)
- Languages: German, English, French, Spanish and Czech

#### System requirements

- IBM compatible PC (Pentium<sup>®</sup>)
- At least 20 MB free hard disc space
- CD-ROM drive
- At least 32 MB RAM
- Windows® operating system 95, 98, NT 4.0 (with Service Pack 3.0 or higher), 2000, XP, Vista or 7
- Mouse
- One free serial interface or USB connection (via interface cable)

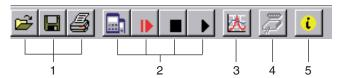




Windows® is a registered trademark of Microsoft Corporation in the United States and other countries.

### Easy operation with self-explanatory icon buttons

#### Main toolbar



- 1. File functions: open, save, print
- 2. Logger functions: start communication, start logger, stop, read data
- 3. Data display: create chart
- Interface configuration
   Program information

1. Settings: grid and colour settings, manual zooms

1

2. Zoom: all, left or right y-axis (via mouse), back

3 4 5

6

7

- 3. Rename chart
- 4. Cursor on/off (info footer)

2

- 5. Legend on/off
- 6. (Measuring point) Symbols on/off
- 7. Measurement series (add/delete)
- 8. Comments on measuring points (add/delete)

8

### Charts toolbar

### WIKA-CAL calibration software

## Easy and fast creation of a high-quality calibration certificate

The WIKA-CAL calibration software is used for generating calibration certificates or logger protocols for pressure measuring instruments and is available as a demo version for a cost-free download.

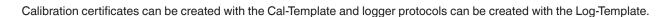
A template helps the user and guides him through the creation process of a document.

In order to switch from the demo version to a full version of the respective template, a USB key with the template has to be purchased.

The pre-installed demo version automatically changes to the selected full version when the USB key is inserted and is available as long as the USB key is connected to the computer.

- Creation of calibration certificates for mechanical and electronic pressure measuring instruments
- A calibration assistant guides you through the calibration
- Automatic generation of the calibration steps
- Generation of 3.1 certificates in accordance with DIN EN 10204
- Creation of logger protocols
- User-friendly interface
- Languages: German, English, Italian and more due with software updates

For further information see data sheet CT 95.10





### Cal Demo

Generation of calibration certificates limited to 2 measuring points, with automatic initiation of pressures via a pressure controller.



#### Cal Light

Generation of calibration certificates with no limitations on measuring points, without automatic initiation of pressures via a pressure controller.



#### Log Demo

Creation of data logger test reports, limited to 5 measured values.



#### Log

Creation of data logger test reports without limiting the measured values.



		Codificate No. 000 Desprix-M.	00081		Certificate No. 0000 Jougno-10.
Aligomein Ormal		Object Calibrated (DC) Additionagemented (DC)		konurement results	
Rolling to Service		Particul gauge		Rectify and the Reading Of	
Sustainar Partis Colorer cole to Partis Subfrance Distances	Aproximate Devotest M.Antotocom any Kor Calib Distribution	Note James Or O Note Research International Participation International Participation International Participation Communication Participation Communication Participation Communication Participation Communication Participation Communication Participation Communication Participation Communication Participation Communication		Annes Anne Anne	
For Products	10.07.001	Personal State and State State		tatement of compliance	
Parties & Printer Parties and	Sec. La	Annual Innered La Co.		andermitähaansage hart kans fra merifestion/	
			-     3	na anti-anti-anti-anti-anti-anti-anti-anti-	
Environmental co Organização de la complexitação El Cristiano	utitions pre pot + 0.1 YO	Place of collection On der Kollectrony Derse place			
· departant concern	PRODUCTION	Material			
<ul> <li>Fel hantaler</li> <li>fer Johnson</li> </ul>	10 a 11 h.				
Hassarementi con Passionitryanyor	filem		_		
NAM	ians/AC				
Turburger Turb	Real VER				
Not orga	5 Branken				
Cara	217.575		_		
	5 (1995)	750	_     .	n andor Na Estado	22



### Scope of delivery

- Hand-held pressure indicator model CPH6200-S1, incl. 9 V battery
- One sensor connection cable per channel
- 3.1 calibration certificate per DIN EN 10204
- Choice of sensors

### Options

- Hand-held pressure indicator model CPH6200-S2: 2-channel version (differential pressure measurement possible via 2 connected model CPT6200 reference pressure sensors)
- DKD/DAkkS certified accuracy
- Sensors for oxygen applications



Model CPH6200-S2 hand-held pressure indicator with optional two model CPT6200 reference pressure sensors

### Accessories

### **Connection adapters**

- Various pressure adapters
- MINIMESS<sup>®</sup> quick-connect process connection system

#### Voltage supply

- Power supply unit
- Rechargeable battery and battery charger

#### **Connection cables**

■ USB or RS-232 interface cable

#### **Pressure generation**

- Pneumatic test pumps
- Hydraulic test pumps

#### **Test cases**

Various calibration cases incl. pressure generation

### Software

- GSoft data-logger evaluation software
- WIKA-CAL calibration software

#### Ordering information

CPH6200 / Instrument version / Additional cable for reference pressure sensor / Power supply unit / Rechargeable battery and battery charger / Software / Interface cable / Test pump / Transport case / Additional order information

CPT6200 / Unit / Measuring range / Accuracy / Process connection / Special design features / Type of certificate / Additional order information

© 2004 WIKA Alexander Wiegand SE & Co. KG, all rights reserved. The specifications given in this document represent the state of engineering at the time of publishing. We reserve the right to make modifications to the specifications and materials.

WIKA data sheet CT 11.01 · 03/2014

Page 9 of 9



WIKA Alexander Wiegand SE & Co. KG Alexander-Wiegand-Straße 30 63911 Klingenberg/Germany Tel. +49 9372/132-0 Fax +49 9372/132-406 info@wika.de www.wika.de